

# **EPM** 3Q2022 Report

November 10, 2022

Martha Duran

Executive Vice President of Finance and

*Investments* 



# Agenda



- 1. Relevant events subsequent to the end of the quarter
- 2. Ituango Hydroelectric Project
- 3. Energy Market
- 4. Financial results as of September 2022 (unaudited)

## 1. Relevant events subsequent to the end of the quarter



#### Tariffs adjustments:

• On Oct. 7, EPM released its tariff reduction proposal of 8.7% for energy commercialization companies that have a greater number of customers in strata 1 and 2, as well as a reduction of 4.7% for other companies with which they have long-term contracts. This implies an amount of approximately COP 340 thousand million for a 12-month period.

#### Hidroituango:

- On Oct. 26, EPM successfully completed the assembly of the first two power generation units, as well as the complete installation of the metal shields of the vertical wells, and advances in its goal of entering into operation before November 30.
- On Oct. 31, it was executed a contract with the Colombian firm Schrader Camargo for the completion of the civil
  works of units 3 and 4 that are part of the first stage of the project.
- On Nov. 3. The deadline to receive bids in the procurement process for the final civil works of units 5 to 8 was extended to Dec. 7.

#### UNE:


 On Oct. 6, after five attempts in the Local Council of Medellin, the request for authorization of the sale of the shareholding that EPM has in UNE and Invertelco was voted negative.




# 2. Update on Ituango Hydroelectric Project

m

✓ **Total work progress: 89.71%** as of Sept. 2022





## 2. Update on Ituango Hydroelectric Project



% of

•	The	e Ituango P	rojec	t is expec	ted
	to	generate	an	average	of
	13,	930 GWh o	f ene	rgy per ye	ar.

**Highlights** 

- Total Work Progress as of September 30, 2022 [89.71%]
- The schedule continue with entry into operation in 2022 of the two first power generation units.
- Gross investment as of Sept. 2022: \$17.7 billion.
- Net investment as of Sept. 2022: \$13.6 billion, deducting payments from insurance policies.

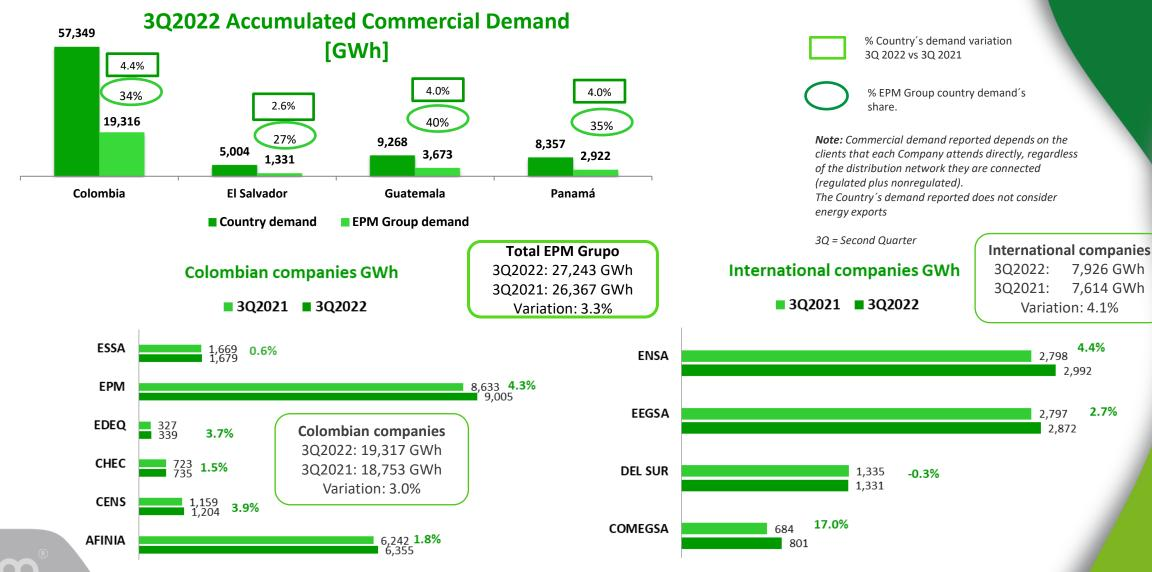
Civil Work	Milestones Achieved	Pending Completion	% of Completion
Dam and Spillway	<ul><li>Fully operational Dam</li><li>Fully operational Spillway with two channels</li></ul>	Final stage of abutment injections	99.3%
Powerhouse	<ul> <li>Stabilization of access tunnel</li> <li>Extraction of sediments</li> <li>Works on north zone vault</li> <li>Cleaning and removal of damaged equipment from units 1 to 4</li> <li>Assembly of 300-ton bridge cranes</li> </ul>	<ul> <li>Recovery and stabilization of tunnels and caverns</li> <li>Reconstruction of the control building</li> <li>Assembly of generation units</li> </ul>	85.1%
Pressure Well	Completed works in-between pressure wells 1 and 2	<ul><li>Shielding of pressure wells</li><li>Underwater work in intake structures</li></ul>	84.7%
Intermediate Discharge Tunnel	<ul> <li>Partial reinforcement with concrete lining in selected areas</li> <li>Reinforcement of downstream walls</li> <li>Enlargement of Plug 12</li> </ul>	<ul><li>Gate completion and shielding</li><li>Concrete coating</li></ul>	66.3%
Right Diversion Tunnel (RDT) and Auxiliary Diversion Tunnel (ADT)	<ul> <li>Closing of both gates to the ADT</li> <li>Concrete pouring in said gates was completed.</li> <li>Final plug ADT</li> </ul>	Pre-plug 2 and final plug RDT	97.4%



### 3. Energy Market

#### **EPM Group Commercial Power Demand**

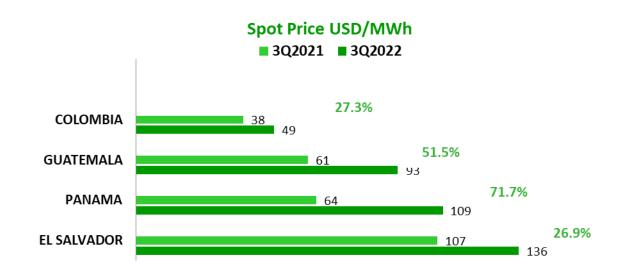




### 3. Energy Market

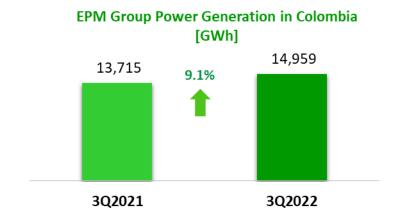
#### Spot Price USD/MWh and EPM Power Generation (GWh)





#### **During 3Q2022:**

- In Colombia, the spot price decreased 27.3%, due to a greater water contribution from the added SIN reservoir and lower use of the thermal resource.
- In the other countries it increased, mainly due to lower use of water sources and greater use of thermal resources based on coal and oil derivatives.



#### **International Subs. Power Generation [GWh]**





## 4. Financial Results as of September 30, 2022

m

**Macroecomic Scenario** 

Concept	Colombia	Chile	Guatemala	Panama	Mexico	El Salvador
CPI (YTD)	10.08%	10.81%	7.93%	1.74%	6.19%	5.72%
CPI (anual variation)	11.44%	13.73%	9.03%	1.98%	8.70%	7.49%
PPI/WPI (YTD)	16.07%	8.03%	N.A.	N.A.	5.31%	4.68%
PPI/WPI (anual variation)	21.62%	17.28%	N.A.	N.A.	8.37%	5.75%
Exchange rate (month-end)	4,532.07 COP/USD	966 CLP/USD	7.88 GTQ/USD	N.A.	20.09 MXN/USD	N.A.
Devaluation / Revaluation (YTD)	13.84%	13.61%	2.13%	N.A.	-1.83%	N.A.

**CPI: Consumer Price Index** 

PPI: Producer Price Index. In Colombia corresponds to the internal supply index.

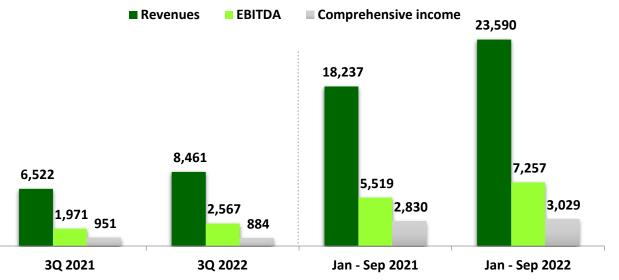
**WPI: Wholesale Price Index** 

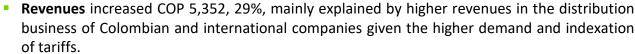
N/A: Not aplicable, Not available



#### **EPM Group Income Statement**

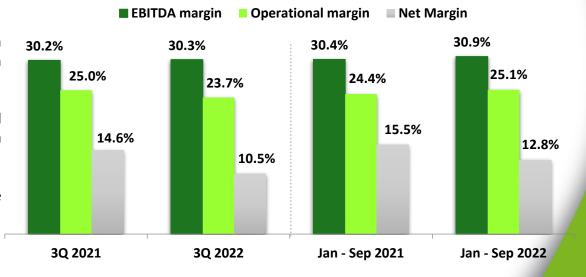
Figures in COP thousand million





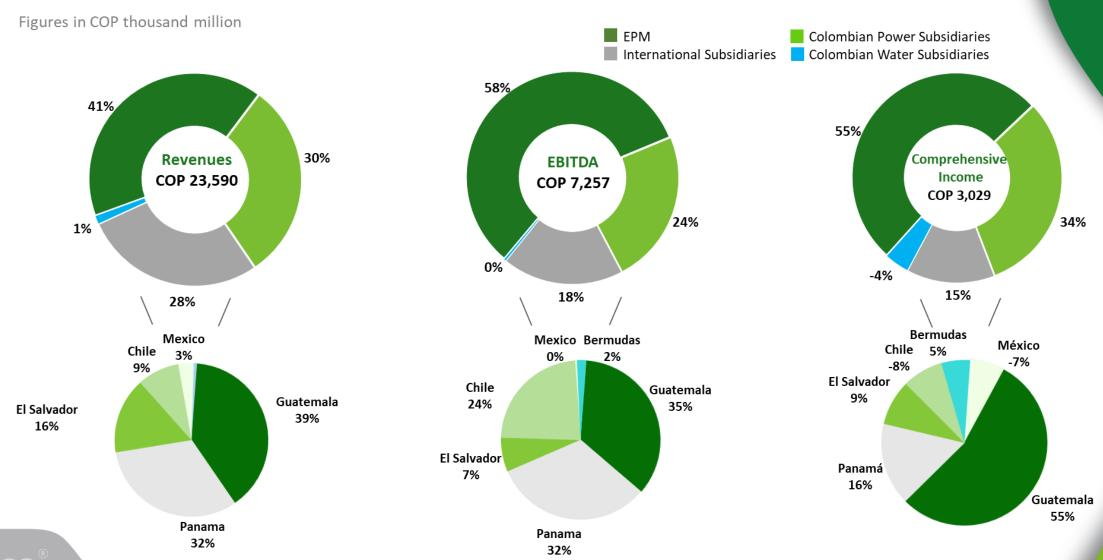
- Costs and expenses increased COP 3,881, 28%, explained by a higher cost of the commercial operation given the increase in energy purchases of the energy distribution companies at a higher price.
- **EBITDA** increased COP 1,738, 31% with respect to previous year, standing out the contribution of the EPM parent company, AFINIA, ENSA, CENS, CHEC, and ESSA.
- Comprehensive income as of September does not yet include the effects of impairment in
   the valuation of the investment in UNE and receivable impairment.





#### **EPM Group by Colombian and International Subsidiaries**

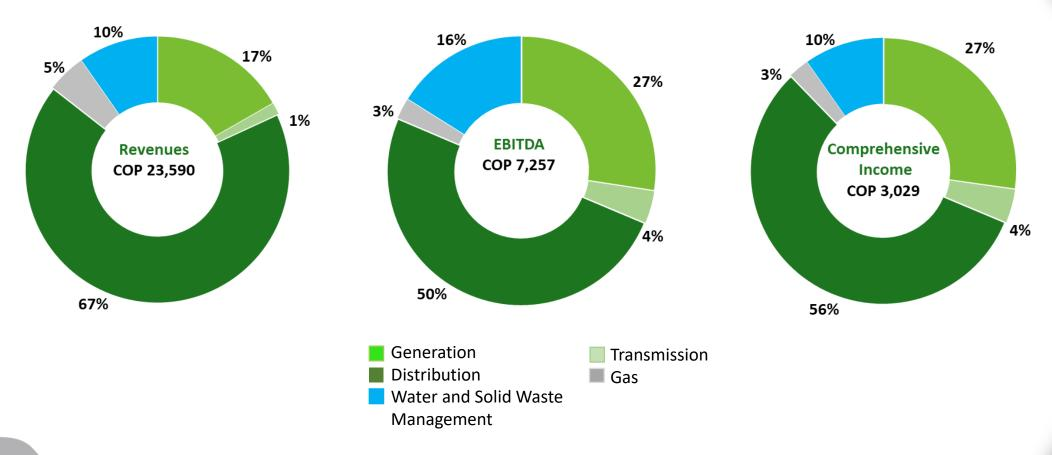




#### **EPM Group by Segments**

Figures in COP thousand million

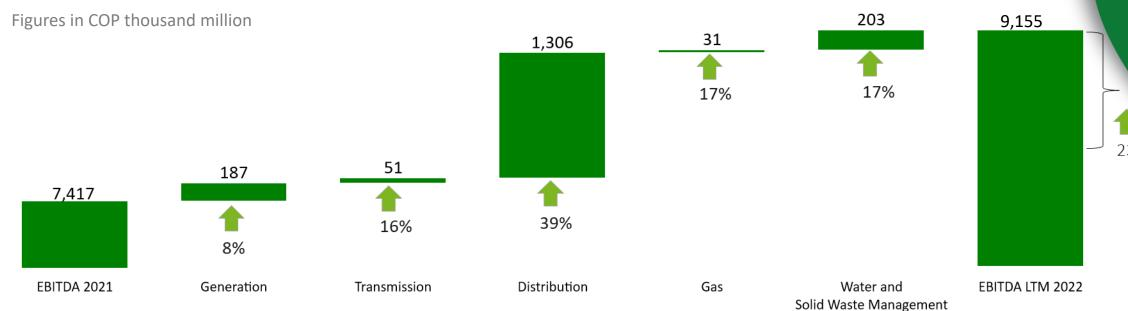




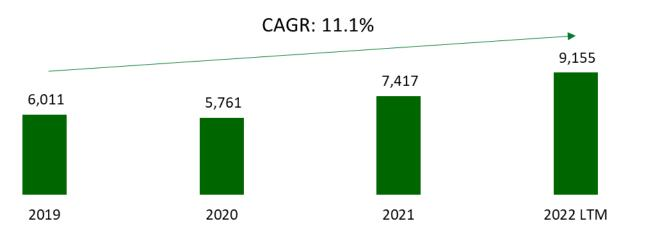


**EPM Group EBITDA** 





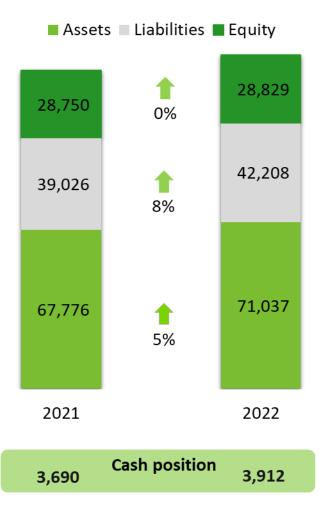
It does not include the segment "other" and eliminations.





#### **EPM Group Statement of Financial Position**

Figures in COP thousand million



Ratios	2021		2022
Total Debt	58	%	59 %
Financial Debt	41	%	42 %
EBITDA/financial expenses	6.25	Χ	5.06 X
Long-Term Debt/EBITDA	3.73	Χ	2.87 X
Net Debt/EBITDA	3.09	Χ	2.38 X

#### **EBITDA/ Financial expenses**

4.69 5.07 5.00 5.27 6.20 5.58 5.38 5.14 6.16 6.12 6.25 6.18 6.44 5.40 5.06

#### Total Long Term Debt/EBITDA



1Q19 2Q19 3Q19 4Q19 1Q20 2Q20 3Q20 4Q20 1Q21 2Q21 3Q21 4Q21 1Q22 2Q22 3Q22

(\*) Net Debt/EBITDA




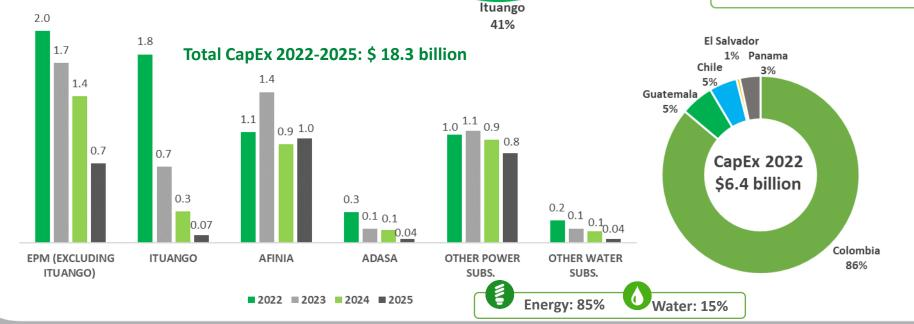
# 4. Financial Results as of September 30, 2022 (unaudited) CapEx Grupo EPM



Figures in COP million

EPM Group	Jan – Sept.2022
Ituango	1,289,872
EPM Parent Company (excluding Ituango)	920,746
International Subs.	419,973
Aguas Claras WWTP	13,999
Colombian Power Subs.	496,066
Colombian Water Subs.	30,413
Total	3,171,070















# **Q&A Session**



#### **Disclaimer**

- o Below is a general information presentation about Empresas Públicas de Medellín ESP and its Subsidiaries, as on the date of presentation. The materials herein contained have been summarized and do not intend to be complete.
- This presentation contains forward-looking statements which are subject to several risks, uncertainties and circumstances relative to the operations and business environments of EPM. These factors could cause actual results to materially differ from any future result, expressed or implied, in such forward-looking statements. Accordingly, EPM cannot guarantee any results or future events. EPM expressly states that it will be under no obligation to update the forward-looking statements, or any other information herein contained.
- This presentation does not constitute any offer or invitation to offer, or a recommendation to enter into any transaction, agreement or contract with EPM. This presentation is for debate only and shall be referred to considering only the verbal information supplied by EPM, otherwise it would be incomplete. Neither this nor any of its contents may be used for any other purpose without the prior written consent of EPM.
- Only for information matters and reader's convenience, figures in COP were translated in this presentation into their USD equivalent using the exchange rate of COP/USD 4,532.07 as of September 30, 2022, issued by the Colombian Financial Superintendence. Such translations do not agree with US GAAP and have not been audited. Also, they shall not be interpreted as representation of the amounts in Colombian Pesos, which could be translated into US Dollars at this or at any other rate.



# Thank you!

Investorelations@epm.com.co

https://www.epm.com.co/site/inversionistas

